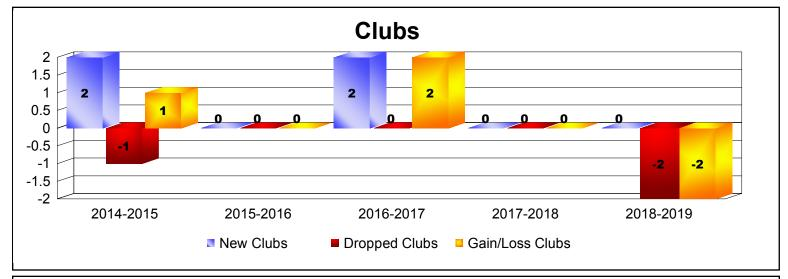
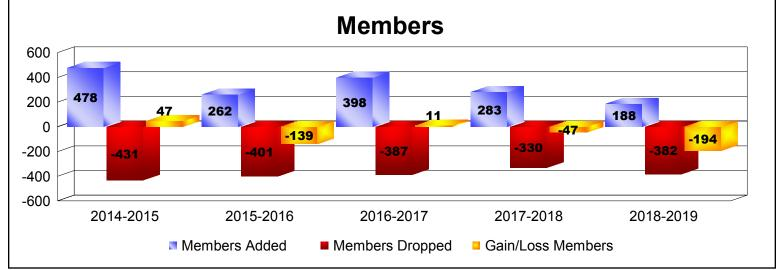
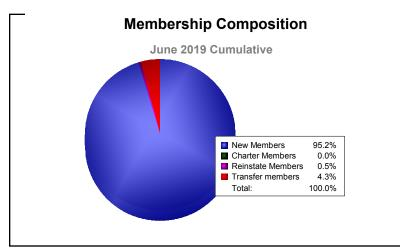
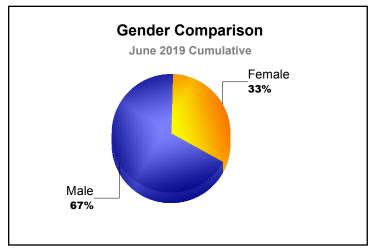
DIstrict 43 K
As of June 2019 Cumulative

Year	New Clubs	Dropped Clubs	Gain/ Loss Clubs	New Members	Charter Members	Reinstate Members	Transfer Members	Total Member Added	Total Members Dropped	Gain/ Loss Members
2014-2015	2	-1	1	326	104	36	12	478	-431	47
2015-2016	0	0	0	235	9	10	8	262	-401	-139
2016-2017	2	0	2	283	54	16	45	398	-387	11
2017-2018	0	0	0	248	4	17	14	283	-330	-47
2018-2019	0	-2	-2	179	0	1	8	188	-382	-194
Average	1	-1	0	254	34	16	17	322	-386	-64









MBR0065 Page 1 of 1 10/3/2019 3:12:15PM